# **Main Features**



### 1) Enhanced Millennium Fountain

- The Fountain is currently lost within the trees with no path access.
  - New self binding gravel path with defined edge linking from road to the existing commemorative plaque and around the
  - Tree canopies raised to improve views of the fountain.
  - 3 trees removed to open up the surrounding lawns and improve natural lighting.



# **Formal Lawned Gardens**

- Current impermeable hardstanding area removed as part of the SuDS approach and replaced with low maintenance lawn and clover mix.
- Three trees removed to open up the space to reestablish views and strengthen symmetry of the landscape that faces the Courthouse.
- Native spring bulbs in strips for spring colour.

Hardstanding for service vehicles associated

with telecommunications structure, and other

Reinforced grass surfacing to reduce the visual

impact of it on the overall design whilst also

A civic garden within the confines of the existing

refurbished with plinth stones to be repaired

Mixed perennial shrubs and herbaceous plants

and re-laid to new levels where needed.

New wheelchair accessible opening to be

created at the northern side.

Two new benches facing west.

Deep planted border to screen the

telecommunications structure.

Tiers of low growing mixed perennials to

• Native species where possible. 100% native

• Corten edge used to define areas and help

• 21m of vehicular parking spaces. Shown

- 1no. Wheelchair accessible EV space.

Finished in high quality precast concrete

Shared surface access, vehicle parking and

turning head are located to the east and north

the east of the buildings and a 6m width to the

carriageway encourages vehicles to navigate the

• Width varies, but a 5m width is maintained to

north of the building near the parking bays.

• A 3m wide defined strip at the centre of the

centre of the space at the east of the site.

• Surface is to be finished in precast concrete

- 5no. Regular parking spaces.

permeable (SuDS) paving.

**Shared Surface Access** 

of the Courthouse.

organised on the plan as 7no. spaces in total,

- 1no. Allocated electric vehicle charging space.

Two EV charging points to service 2-4 vehicles.

for all year interest.

shrubs and trees.

with maintenance.

Deep bark mulch surface finish

**5** Tiered Screen Planting

allowing a defined pull in area away from

Low maintenance and durable grass species.

Permeable surface as part of the SuDS

western planter of the Courthouse.

Existing railings are to be retained and

**Hardstanding and Access Point** 

footpaths

philosophy

Raised Civic Garden



### **Public Raised Terrace**

 Open to the public, the terrace interacts building uses with the street. It is slightly

**Private Workspace Courtyard** 

work and meeting spaces.

integrated power supply.

Private enclosed space within the heart of

• Central Cor-ten steel raised tiered planter

the development which will offer outdoor

with integrated hardwood furniture with a

space extending towards the roof line acts

variety of seating and desk options with

A shade tolerant tree at the centre of the

as a focal feature, with understory planting of shade tolerant species.

- raised giving it separation from the road. • A flexible space, it offers spillout space for tables and chairs for outdoor dining, as well as exhibition space and gathering
- A soft lightly structured native tree (eg. silver birch) at the corner of the terrace is set over sculptural informal seating.



## Cycle & Scooter Parking and Charging

- Cycle parking located at key locations near building access points to
- encourage use of alternative transport Within the central courtyard, bicycles and scooters will be covered and have access to charging facilities.



**Bin Storage Corral** 

2.4m height.

**Crossing Location** 

near the Courthouse.

developments.

14 Entrance Feature and Focal Point

decoration and signage.

and other items.

Space for 2-3 large bins

- Remodeled Existing Planter Existing planters and steps at the southern side of the courtyard to be removed and building base refaced in natural stone.
- New planter reinstated at lower level and extended and reshaped to new footpath

Lockable screened storage area for bins

**Potential Future Traffic Calming and Raised** 

calming and crossing point for the road

• The location would facilitate pedestrian

main road to the north including the

movements from the south side of the

Courthouse and the Rock Road housing

Monolithic entrance feature located at the

Providing a focal point to help identify and

landing of the western access ramp.

announce the North East entrance.

• Natural stone mass with Cor-ten steel

The statutory context supports traffic

• Timber panel finish. With powder

coated galvanised steel structure.

 Mixed perennial pollinator planting with year interest including decorative seed heads.



**Surfaces** 

# and raised as needed.

- telecommunications
- Low maintenance. Needs occasional mowing.



- As finish layer for building
- edge drainage channel. · Allows free infiltration of surface water into storm water system to protect building.
- 50mm-80mm Size



# nformal Sculptural Seating

tables.

- Giant polished concrete
- A collection of different shapes to facilitate informal social gathering



- and interaction.



- borders and beds.
- biodiversity.
  - Species: Dwarf Scots Pine, Silver Birch, Oak, Holly, Hazel, Rowan,
  - Amelanchier.

# **Ex.Trees | Crown Lifting**

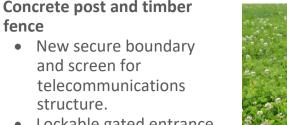
- retained existing trees located within the green area near the Millennium Fountain, have their crowns lifted to improve visibility and light in that
  - Raised to approx. 2-2.5m above ground level.

# permeable (SuDS) paving. 17-07-23 Part 8 DESCRIPTION APPROVED REVISION DATE

# BORRIS IN OSSORY COURTHOUSE Main Street, Borris in Ossory, Co.Laois

### HapR BiO-L-002-Components Stage 2 - Planning SCALE: CHECKED: NdeJ 1:200 at A1 July 2023 FORMAT: CLIENT: APPROVED: NdeJ AutoCAD Laois CoCo This drawing must not be either loaned, copied or otherwise reproduced PROJECT MANAGER in whole or in part or used for any purpose without the prior written permission of NdeJA

# **Planting**



- and screen for telecommunications
- structure. Lockable gated entrance

Stained dark colour to

help with screening.



# Snowdrops

interest.

shaded areas.

interests and for

western public space. Added clover and spring bulbs for biodiversity. eg. Crocus, Daffodils,

Lawn | Grass & Clover with

Main surface type for

Permeable surface

Planting | Perennial Mix

All year round colour and

Seed heads for winter

Different mix for sunny and



# Replacement boundary wall:

- eastern perimeter.
- and piers
- Will vary with locationa constraints.

dark grey.

• 2.4m height.

Irish supplier

Feature lighting

Low level lighting to

illuminate paths and

delineate access ways.

Durable construction

Hardwood timber

benches and tables

A mixture of types, sizes

different user needs.

From standard bench

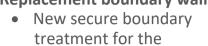
and arrangements to suit

seats to outdoor meeting

**Bollard** sized

Seating and Tables





- Rubble stone clad wall
- 1.8m standard height.
- Irish limestone

New perimiter railings

New secure boundary

treatment for the

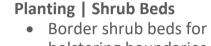
northern perimeter.

Solid steel bar railings, in



### biodiversity enhancement. Plants that can be divided

- for use elsewhere such as ornamental grasses. Bark mulch surface finish

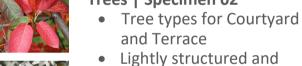


- bolstering boundaries, adding density or height and softening / screening of structures. Dense or evergreen
- planting in tiers. With some young trees where suitable. Spring bulbs.
- Deep bark mulch surface

# Trees | Specimen 01

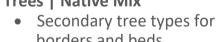
- Main tree type for western public space.
- Tree type to match existing trees around Millennium Fountain. Species to be confirmed
- Semi mature trees with raised crown for instant
- impact.
- Eg. Lime (TBC)





- shade tolerant tree with good architectural quality.
- Semi mature trees with raised crown and exposed stems for instant impact.
- Light structure and density to not overshade.
- Eg. Serviceberry, Juneberry

# Trees | Native Mix

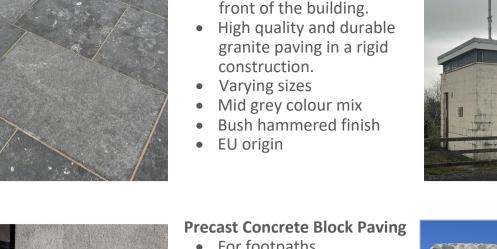


### A mostly native mix of species to bring all year visual interest and boost

- Heavy standard size.







**Granite Flag Paving** 

Courtyard, Terrace and

- For footpaths. High quality precast concrete block paving in a rigid construction.
- Grey and mixed grey Bush hammered finish
- Irish or EU origin



**Furniture** 

# **Precast Concrete Permeable** Paving

 For shared surface access & vehicle parking areas.

- High quality precast granite aggregate concrete block paving in a flexible permeable construction.
- Grey and mixed grey. Irish or EU origin

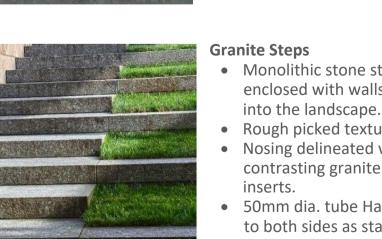


 Corten Steel edge with square profile top, flush



- Durable grass seed mix.

- Local or Irish supplier.



- Monolithic stone steps enclosed with walls or set
- Rough picked texture Nosing delineated with contrasting granite nosing
- 50mm dia. tube Handrails to both sides as standard.



Root fixed for added security Integrated E-Bike / E-Scooter Charging

