

NOTES

Refer to the Design Statement and Architectural Impact Assessment for further information on proposed works.

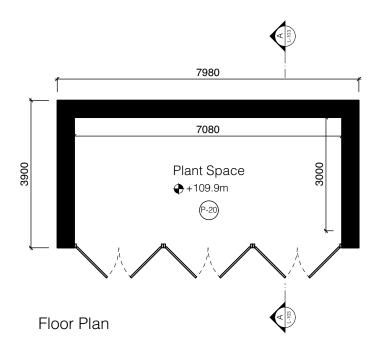
New heating system, lighting system, power supply system and above ground rain & waste water drainage systems proposed throughout building & site.

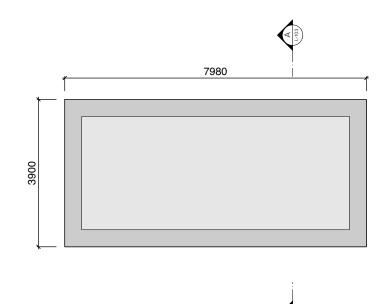
- P-01 Proposed phase one development consisting of two-storey extension (56sqm) of timber frame construction providing toilet facilities and a passenger lift with rendered external wall finish.
- P-02 Proposed phase two development (funding dependant) consisting of single-storey extension (99sqm) of timber frame construction providing multi-purpose space, comms room and associated services space with timber clad external wall finish.
- Proposed pedestrian access gate to rear parking area. Proposed insulated limecrete floor slab with new floor

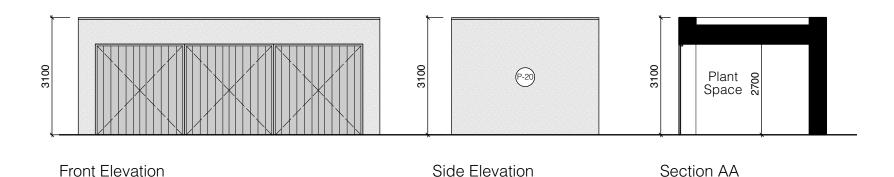
- P-05 Proposed internal timber door set with new / retained architrave.
- Proposed external timber doorset with new / retained architrave.
- P-07 Proposed painted timber sliding sash window /
- casement oculus window to be installed. Proposed glazed partition wall system to be installed (2400mm high).
- Proposed masonry podium and timber screen to original location of judge's bench, to provide lecture / presentation platform.
- Proposed timber clad phone booths.
- Proposed timber clad furniture store.
- P-12 Proposed moveable timber benches & desks.
- P-13 Proposed telescopic platform lift to allow access to platform area.
- Proposed first floor level link (14sgm) providing gallery walkway.
- Proposed gallery desk space, of timber frame construction, cantilevered into courtroom.

- P-16 Proposed masonry wall infill.
- P-17 Natural slate roof covering consisting of reclaimed & matching replacement slate.
- P-18 Renewed lead lined valley gutter lining.
- P-19 Clay ridge / hip tiles consisting of reclaimed & matching replacement sections.
- P-20 Proposed single-storey plant room (21sqm) with rendered wall finish.
- P-21 Proposed metal railings (re-used from site) mounted on stone plinth.
- P-22 Proposed vehicular access gate.
- P-23 Proposed cast iron rainwater goods.
- P-24 Retained cantilever stair, with balustrade, fully refurbished insitu.
- P-25 Retained historic floor tiles to be cleaned & regrouted as required.
- P-26 New timber boarded floor finish to proposed limecrete

KEY PLAN







Copyright of this drawing is vested in the Architects and

LEGEND

Proposed works

REFERENCES

Refer to Landscape Architect's drawings & documents for details of proposed landscaping works. Refer to Structural Engineer's drawings & documents for details of proposed structural interventions.

Roof Plan

Refer to Civil Engineer's drawings & documents for details of proposed site drainage. Refer to Services Engineer's drawings & documents for details of proposed site services. Refer to repair drawings (L-035, L-036, L-037 & L-038) for works to exterior of existing building.

Rev.	Date	Description	Drn.	Chk.	
-	14/06/23	Draft Design Team Issue	CG	PT	Borris-in-Ossory Cour
Α	10/07/23	Design Team Issue	CG	PT	Main Street, Borris-in-
В	28/07/23	Draft Planning Issue	CG	PT	Main Officer, Borns in
С	15/08/23	Planning Issue	CG	PT	Laois County Council
					Laois County Council
					Drawing
					Plant Room - Proposed

s-in-Ossory Courthouse Street, Borris-in-Ossory, Co. Laois

1:100@A3 Project N 0639

County Council

15/08/23

Stage 2

19 Rock Hill, Blackrock, Dublin, A94 D235 01 278 4644 hhcarchitecture.ie

Drawing No L-103

Howley Hayes

Cooney